



Combine sleek design with great functionality with these cobra head shape glass shelf support!



Advantages/Benefits

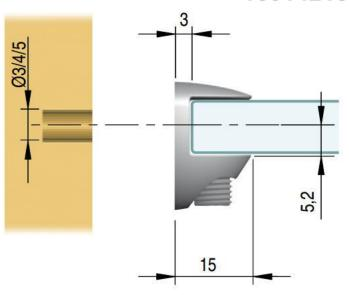
- ✓ The beauty of these shelf supports will enhance the look of your cabinets;
- ✓ Offered in two different ways of fixing, they answer all needs: product #160142180 has a Ø 5.5 mm countersunk hole (for 8 mm to 10 mm glass shelf), product #160143180 has a Ø 5 mm pin (for 5 mm to 6 mm glass shelf).
- ✓ Easy and fast assembling and repositioning.
- ✓ A nylon screw allows to lock the glass shelf safely in place.
- ✓ Zinc alloy material.
- ✓ Exclusive to Richelieu.

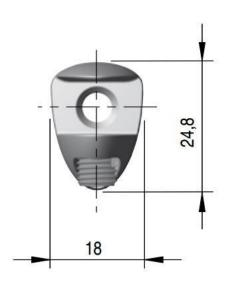
Product Code	Glass Thickness	Fixing	Finish
160142180	8 to 10mm (5/16" to 3/8")	Ø 5.5 mm countersunk hole	Nickel
160143180	5 to 6mm (3/16" to 1/4")	Ø 5 mm pin	Nickel



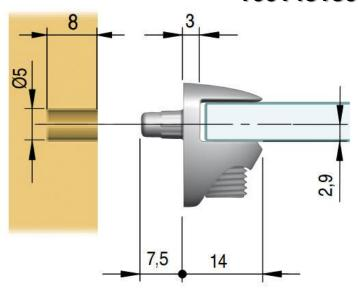
Technical drawing & Assembly

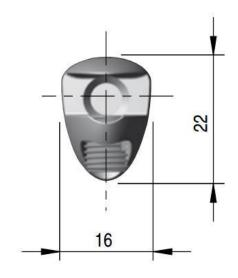
160142180





160143180









Assembly

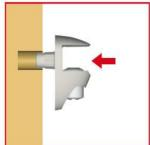
ASSEMBLING



ASSEMBLING WITH SCREW FIXING

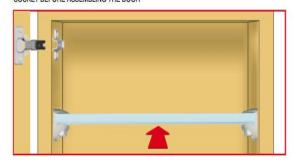


ASSEMBLING WITH SMOOTH PIN



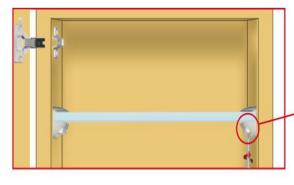
2

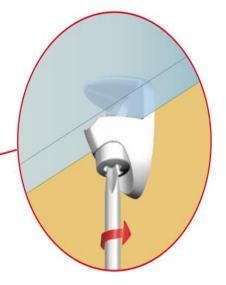
SLIDE THE GLASS HORIZONTALLY INTO THE COBRA "U" SOCKET BEFORE ASSEMBLING THE DOOR





SECURE THE GLASS IN POSITION BY SCREWING CLOCKWISE THE NYLON LOCKING INSERT UNTIL THE GLASS IS SAFELY LOCKED AND ASSEMBLY THE DOOR.









Assembly

SHELF ASSEMBLING AND REPOSITIONING



REMOVE THE DOOR FIRST AND UNSCREW THE NYLON LOCKING INSERT ANTICLOCKWISE UNTIL YOU CAN EASE THE GLASS OUT.

