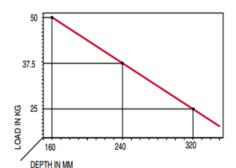


Usable for both glass and wood shelves, this versatile product combines wall bracket and shelf support.

COMBINATION SHELF LOAD AND SHELF DEPTH (The figures refer to 1 shelf support)



Advantages/Benefits

- ✓ Capable of supporting a 25 kg load each (shelf weight included) for a shelf 320mm deep.
- ✓ Inclination adjustment possible (up to 3mm).
- ✓ The removable upper part gives the support flexibility: glass shelves thickness goes from 7mm to 19mm, while you can install wood shelves from 18mm to 41mm thick.
- Can be fixed to various material: cement wall, plaster boards, wood panels, etc.
- ✓ Its satin nickel finish will add a touch of elegance to your room.
- ✓ A locking screw keeps the shelf firmly in place.
- ✓ Zinc alloy material.
- ✓ Exclusive to Richelieu.



Product number	Description	Finish
161022185	For glass shelves 7 mm to 19 mm thick and wood shelves 18 mm to 41 mm thick.	Satin Nickel

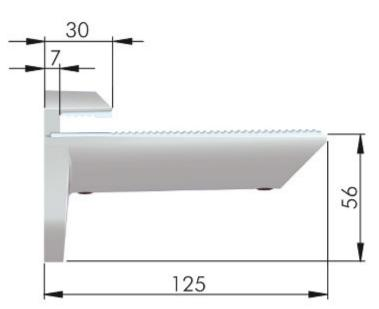
(Canada) 1 866 832-4040

(US) 1 800 619-5446

www.richelieu.com

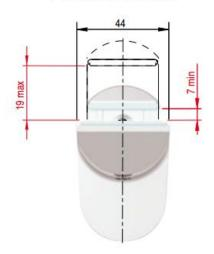


Technical drawing & Assembly

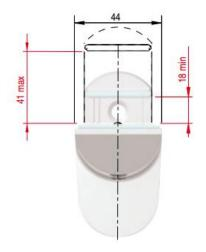




For glass shelves



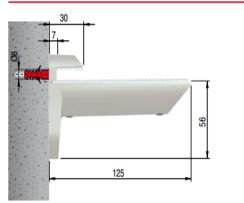
For wood shelves



(US) 1 800 619-5446



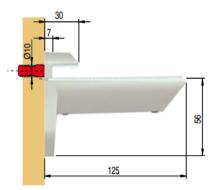
FIXING TO CEMENT WALL WITH RAWLPLUG



It is the responsability of the customer:

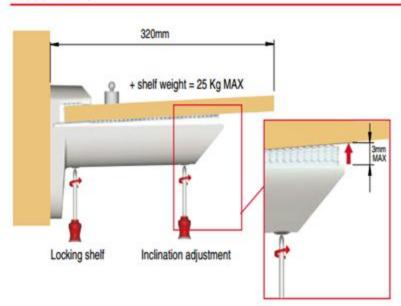
- to ensure that the wall is of a suitable quality to hold the shelf fixing in place.
- to use the right hardware fitting as required.

FIXING TO 18MM THICK PANEL WITH SPECIAL SPREADING DOWEL AND BOLT



It is the responsability of the customer:

- to ensure that the wall is of a suitable quality to hold the shelf fixing in place.
- to use the right hardware fitting as required.



ADJUSTMENTS

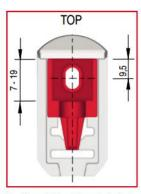
(Canada) 1 866 832-4040

(US) 1 800 619-5446

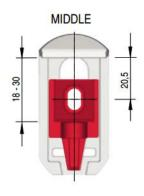


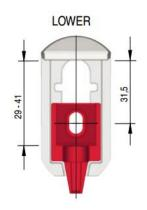
Ridge plate position

POSITION OF THE RIDGE PLATE FOR GLASS SHELVES

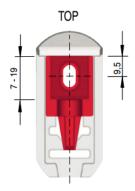


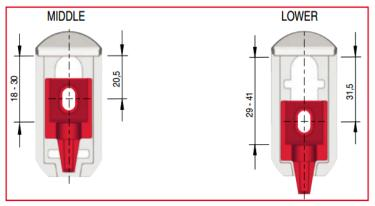
Position of the ridge plate in the top wall bracket gauge.





POSITION OF THE RIDGE PLATE FOR WOOD SHELVES





Position of the ridge plate in the middle/lower wall bracket gauge, according to the shelf thickness.